

INTERIM FINANCIAL REPORT SECOND QUARTER ENDED 30 SEPTEMBER 2024

SOLARVEST HOLDINGS BERHAD

Registration No.: 201701033607 (1247778-U) (Incorporated in Malaysia)

Registration No.: 201701033607 (1247778-U)

(Incorporated in Malaysia)

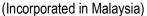
Interim Financial Report For The Second Quarter Ended 30 September 2024



UNAUDITED CONSOLIDATED STATEMENTS OF FINANCIAL POSITION AS AT 30 SEPTEMBER 2024(1)

Non-current assets RM'000 Property, plant and equipment 225,219 215,694 Investment properties 2,320 2,343 Investment in associates 1,412 988 Other investments 1,062 1,046 Deferred tax assets 1,521 1,671 Trade receivables 674 1,779 Inventories 25,637 13,561 Trade receivables, deposits and prepayments 103,500 83,908 Other receivables, deposits and prepayments 19,666 15,912 Contract assets 97,027 68,896 Current tax assets 556 1,299 Short term investments 42,508 38,564 Fixed deposits with financial institutions 33,064 33,201 Cash and bank balances 54,524 41,177 Equity 54,524 41,177 Reorganisation reserve (25,262) (25,262) Reserves 1,176 3,146 Retained earnings 134,496 117,457 Non-controlling interests <th></th> <th></th> <th>Unaudited As At 30/9/2024</th> <th>Audited As At 31/3/2024</th>			Unaudited As At 30/9/2024	Audited As At 31/3/2024
Property, plant and equipment Investment properties 225,219 215,694 Investment properties 2,320 2,343 Investment in associates 1,412 988 Other investments 1,062 1,046 Deferred tax assets 1,521 1,671 Trade receivables 674 1,779 Current assets 232,208 223,521 Inventories 25,637 13,561 Trade receivables, deposits and prepayments 103,500 83,908 Other receivables, deposits and prepayments 1,676 372 Contract cost 1,676 372 Contract assets 97,027 68,896 Current tax assets 556 1,299 Short term investments 42,508 38,564 Fixed deposits with financial institutions 33,064 33,201 Cash and bank balances 54,524 41,177 Total assets 610,366 520,411 Equity Share capital 179,134 135,437 Reorganisation reserve (25,262) (25		Note	RM'000	RM'000
Investment properties 2,320 2,343 Investment in associates 1,412 988 Other investments 1,062 1,046 Deferred tax assets 1,521 1,671 Trade receivables 674 1,779 Current assets Inventories 25,637 13,561 Trade receivables 103,500 83,908 Other receivables, deposits and prepayments 19,666 15,912 Contract cost 1,676 372 Contract assets 97,027 68,896 Current tax assets 556 1,299 Short term investments 42,508 38,564 Fixed deposits with financial institutions 33,064 33,201 Cash and bank balances 54,524 41,177 Total assets 610,366 520,411 Equity Share capital 179,134 135,437 Reserves 1,176 3,146 Reserves 1,176 3,146 Retained earnings 134,496 117,457				
Investment in associates 1,412 988 Other investments 1,062 1,046 Deferred tax assets 1,521 1,671 Trade receivables 674 1,779 Current assets Inventories 25,637 13,561 Trade receivables 103,500 83,908 Other receivables, deposits and prepayments 19,666 15,912 Contract cost 1,676 372 Contract assets 97,027 68,896 Current tax assets 556 1,299 Short term investments 42,508 38,564 Fixed deposits with financial institutions 33,064 33,201 Cash and bank balances 54,524 41,177 Total assets 610,366 520,411 Equity 179,134 135,437 Reorganisation reserve (25,262) (25,262) Reserves 1,176 3,146 Retained earnings 134,496 117,457 784,594 230,778 Non-controlling interests </td <td></td> <td></td> <td></td> <td></td>				
Other investments 1,062 1,046 Deferred tax assets 1,521 1,671 Trade receivables 674 1,779 Current assets Inventories 25,637 13,561 Trade receivables 103,500 83,908 Other receivables, deposits and prepayments 19,666 15,912 Contract cost 1,676 372 Contract assets 97,027 68,896 Current tax assets 556 1,299 Short term investments 42,508 38,564 Fixed deposits with financial institutions 33,064 33,201 Cash and bank balances 54,524 41,177 Total assets 610,366 520,411 Equity Share capital 179,134 135,437 Recorganisation reserve (25,262) (25,262) Reserves 1,176 3,146 Retained earnings 134,496 117,457 Age,544 230,778 Non-controlling interests 4,915 4,389			,	,
Deferred tax assets 1,521 1,671 Trade receivables 674 1,779 Current assets Inventories Inventories 25,637 13,561 Trade receivables 103,500 83,908 Other receivables, deposits and prepayments 19,666 15,912 Contract cost 1,676 372 Contract assets 97,027 68,896 Current tax assets 556 1,299 Short term investments 42,508 38,564 Fixed deposits with financial institutions 33,064 33,201 Cash and bank balances 54,524 41,177 Cash and bank balances 610,366 520,411 Equity Share capital 179,134 135,437 Reorganisation reserve (25,262) (25,262) Reserves 1,176 3,146 Retained earnings 134,496 117,457 Autrin 289,544 230,778 Non-controlling interests 4,915 4,389				
Current assets 223,208 223,521 Inventories 25,637 13,561 Trade receivables 103,500 83,908 Other receivables, deposits and prepayments 19,666 15,912 Contract cost 1,676 372 Contract assets 97,027 68,896 Current tax assets 556 1,299 Short term investments 42,508 38,564 Fixed deposits with financial institutions 33,064 33,201 Cash and bank balances 54,524 41,177 Total assets 610,366 520,411 Equity Share capital 179,134 135,437 Reorganisation reserve (25,262) (25,262) Reserves 1,176 3,146 Retained earnings 134,496 117,457 Auge of the contraction of the co			•	,
Current assets Inventories 25,637 13,561 Trade receivables 103,500 83,908 Other receivables, deposits and prepayments 19,666 15,912 Contract cost 1,676 372 Contract assets 97,027 68,896 Current tax assets 556 1,299 Short term investments 42,508 38,564 Fixed deposits with financial institutions 33,064 33,201 Cash and bank balances 54,524 41,177 Total assets 610,366 520,411 Equity Share capital 179,134 135,437 Reorganisation reserve (25,262) (25,262) Reserves 1,176 3,146 Retained earnings 134,496 117,457 Auge of the color				
Current assets Inventories 25,637 13,561 Trade receivables 103,500 83,908 Other receivables, deposits and prepayments 19,666 15,912 Contract cost 1,676 372 Contract assets 97,027 68,896 Current tax assets 556 1,299 Short term investments 42,508 38,564 Fixed deposits with financial institutions 33,064 33,201 Cash and bank balances 54,524 41,177 Total assets 610,366 520,411 Equity Share capital 179,134 135,437 Reorganisation reserve (25,262) (25,262) Reserves 1,176 3,146 Retained earnings 134,496 117,457 Non-controlling interests 4,915 4,389	rade receivables			
Inventories 25,637 13,561 Trade receivables 103,500 83,908 Other receivables, deposits and prepayments 19,666 15,912 Contract cost 1,676 372 Contract assets 97,027 68,896 Current tax assets 556 1,299 Short term investments 42,508 38,564 Fixed deposits with financial institutions 33,064 33,201 Cash and bank balances 54,524 41,177 Total assets 610,366 520,411 Equity Share capital 179,134 135,437 Reorganisation reserve (25,262) (25,262) Reserves 1,176 3,146 Retained earnings 134,496 117,457 Non-controlling interests 4,915 4,389			232,208	223,521
Trade receivables 103,500 83,908 Other receivables, deposits and prepayments 19,666 15,912 Contract cost 1,676 372 Contract assets 97,027 68,896 Current tax assets 556 1,299 Short term investments 42,508 38,564 Fixed deposits with financial institutions 33,064 33,201 Cash and bank balances 54,524 41,177 Total assets 610,366 520,411 Equity 179,134 135,437 Reorganisation reserve (25,262) (25,262) Reserves 1,176 3,146 Retained earnings 134,496 117,457 Non-controlling interests 4,915 4,389	Current assets			
Other receivables, deposits and prepayments 19,666 15,912 Contract cost 1,676 372 Contract assets 97,027 68,896 Current tax assets 556 1,299 Short term investments 42,508 38,564 Fixed deposits with financial institutions 33,064 33,201 Cash and bank balances 54,524 41,177 Total assets 610,366 520,411 Equity Share capital 179,134 135,437 Reorganisation reserve (25,262) (25,262) Reserves 1,176 3,146 Retained earnings 134,496 117,457 Non-controlling interests 4,915 4,389	Inventories			
Contract cost 1,676 372 Contract assets 97,027 68,896 Current tax assets 556 1,299 Short term investments 42,508 38,564 Fixed deposits with financial institutions 33,064 33,201 Cash and bank balances 54,524 41,177 Total assets 610,366 520,411 Equity Share capital 179,134 135,437 Reorganisation reserve (25,262) (25,262) Reserves 1,176 3,146 Retained earnings 134,496 117,457 Non-controlling interests 4,915 4,389	Trade receivables			
Contract assets 97,027 68,896 Current tax assets 556 1,299 Short term investments 42,508 38,564 Fixed deposits with financial institutions 33,064 33,201 Cash and bank balances 54,524 41,177 Total assets 610,366 520,411 Equity Share capital 179,134 135,437 Reorganisation reserve (25,262) (25,262) Reserves 1,176 3,146 Retained earnings 134,496 117,457 289,544 230,778 Non-controlling interests 4,915 4,389				
Current tax assets 556 1,299 Short term investments 42,508 38,564 Fixed deposits with financial institutions 33,064 33,201 Cash and bank balances 54,524 41,177 378,158 296,890 Total assets 610,366 520,411 Equity Share capital 179,134 135,437 Reorganisation reserve (25,262) (25,262) Reserves 1,176 3,146 Retained earnings 134,496 117,457 Non-controlling interests 4,915 4,389			•	
Short term investments 42,508 38,564 Fixed deposits with financial institutions 33,064 33,201 Cash and bank balances 54,524 41,177 Total assets 610,366 520,411 Equity Share capital 179,134 135,437 Reorganisation reserve (25,262) (25,262) Reserves 1,176 3,146 Retained earnings 134,496 117,457 Non-controlling interests 4,915 4,389			,	,
Fixed deposits with financial institutions 33,064 33,201 Cash and bank balances 54,524 41,177 378,158 296,890 Total assets 610,366 520,411 Equity Share capital 179,134 135,437 Reorganisation reserve (25,262) (25,262) Reserves 1,176 3,146 Retained earnings 134,496 117,457 Non-controlling interests 4,915 4,389				,
Cash and bank balances 54,524 41,177 378,158 296,890 Total assets 610,366 520,411 Equity Share capital Reorganisation reserve (25,262) (25,262) Reserves 1,176 3,146 Retained earnings 134,496 117,457 Non-controlling interests 4,915 4,389			•	
Total assets 378,158 296,890 Equity 520,411 Share capital 179,134 135,437 Reorganisation reserve (25,262) (25,262) Reserves 1,176 3,146 Retained earnings 134,496 117,457 Non-controlling interests 4,915 4,389				
Equity 520,411 Share capital 179,134 135,437 Reorganisation reserve (25,262) (25,262) Reserves 1,176 3,146 Retained earnings 134,496 117,457 Non-controlling interests 4,915 4,389	Cash and bank balances			
Equity Share capital 179,134 135,437 Reorganisation reserve (25,262) (25,262) Reserves 1,176 3,146 Retained earnings 134,496 117,457 Non-controlling interests 4,915 4,389	-			
Share capital 179,134 135,437 Reorganisation reserve (25,262) (25,262) Reserves 1,176 3,146 Retained earnings 134,496 117,457 Non-controlling interests 4,915 4,389	lotal assets		610,366	520,411
Share capital 179,134 135,437 Reorganisation reserve (25,262) (25,262) Reserves 1,176 3,146 Retained earnings 134,496 117,457 Non-controlling interests 4,915 4,389	Equity			
Reorganisation reserve (25,262) (25,262) Reserves 1,176 3,146 Retained earnings 134,496 117,457 289,544 230,778 Non-controlling interests 4,915 4,389	• •		179,134	135,437
Reserves 1,176 3,146 Retained earnings 134,496 117,457 Non-controlling interests 289,544 230,778 4,915 4,389				
Non-controlling interests 289,544 230,778 4,915 4,389			1,176 [°]	
Non-controlling interests 4,915 4,389	Retained earnings		134,496	117,457
<u> </u>			289,544	230,778
Total equity 294,459 235,167	Non-controlling interests		4,915	4,389
	Total equity		294,459	235,167

Registration No.: 201701033607 (1247778-U)



Interim Financial Report For The Second Quarter Ended 30 September 2024



UNAUDITED CONSOLIDATED STATEMENTS OF FINANCIAL POSITION AS AT 30 SEPTEMBER 2024(1) (CONT'D)

		Unaudited As At 30/9/2024	Audited As At 31/3/2024
	Note	RM'000	RM'000
Non-current liabilities			
Borrowings	B7	166,569	163,818
Lease liabilities		16,073	16,368
Deferred tax liabilities	_	13	103
	_	182,655	180,289
Current liabilities			
Trade payables		67,877	62,235
Other payables and accruals		7,058	4,884
Provisions		1,104	1,104
Borrowings	В7	12,433	9,502
Lease liabilities		2,182	2,169
Current tax liabilities		5,284	2,682
Contract liabilities		37,314	22,379
	_	133,252	104,955
Total liabilities		315,907	285,244
Total equity and liabilities	_	610,366	520,411
Number of ordinary shares in issue ('000)		706,207	670,324
indifficer of ordinary strates in issue (000)		100,201	070,324
Net assets per Share (RM)		0.42	0.35

⁽¹⁾ The Unaudited Consolidated Statements of Financial Position should be read in conjunction with the Group's audited financial statements for the financial year ended 31 March 2024 and the accompanying explanatory notes attached to this interim financial report.

Registration No.: 201701033607 (1247778-U)

(Incorporated in Malaysia)

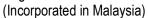
Interim Financial Report For The Second Quarter Ended 30 September 2024



UNAUDITED CONSOLIDATED STATEMENTS OF COMPREHENSIVE INCOME FOR THE SECOND QUARTER ENDED 30 SEPTEMNER 2024(1)

		Individual Quarter 3 months ended		Cumulative Quarter 6 months ended		
		Unaudited 30/9/2024 ⁽¹⁾	Unaudited 30/9/2023	Unaudited 30/9/2024 ⁽¹⁾	Unaudited 30/9/2023	
Revenue	Note	RM'000 103,905	RM'000 139,903	RM'000 176,556	RM'000 283,292	
Cost of sales	_	(72,403)	(118,485)	(121,340)	(242,180)	
Gross profit		31,502	21,418	55,216	41,112	
Other income		1,021	320	1,800	530	
Administrative expenses		(14,301)	(10,093)	(24,368)	(18,618)	
Sales and distribution expenses	_	(768)	(208)_	(1,397)	(704)	
Profit from operations		17,454	11,437	31,251	22,320	
Finance costs		(2,584)	(1,711)	(5,069)	(3,193)	
Share of results of associates and joint						
ventures	-	60	65	17_	84	
Profit before taxation	B11	14,930	9,791	26,199	19,211	
Taxation	B5 _	(5,470)	(2,628)	(8,389)	(5,464)	
Profit for the financial period	I	9,460	7,163	17,810	13,747	

Registration No.: 201701033607 (1247778-U)



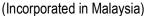
Interim Financial Report For The Second Quarter Ended 30 September 2024



UNAUDITED CONSOLIDATED STATEMENTS OF COMPREHENSIVE INCOME FOR THE SECOND QUARTER ENDED 30 SEPTEMBER 2024(1) (CONT'D)

		Individual 3 months Unaudited 30/9/2024 ⁽¹⁾		Cumulative 6 months Unaudited 30/9/2024(1)	•
Other comprehensive income :	Note	RM'000	RM'000	RM'000	RM'000
Foreign currency translation differences		(1,925)	(172)	(2,327)	130
Total comprehensive income for the financial period	-	7,535	6,991	15,483	13,877
Profit for the financial period attributable to:					
Owners of the Company		9,196	7,181	17,035	13,882
Non-controlling interest	-	264	(18)	775	(135)
	=	9,460	7,163	17,810	13,747

Registration No.: 201701033607 (1247778-U)



Interim Financial Report For The Second Quarter Ended 30 September 2024



UNAUDITED CONSOLIDATED STATEMENTS OF COMPREHENSIVE INCOME FOR THE SECOND QUARTER ENDED 30 SEPTEMBER 2024(1) (CONT'D)

		Individual Quarter 3 months ended		Cumulative Quarter 6 months ended			
	Note	Unaudited 30/9/2024 ⁽¹⁾ RM'000	Unaudited 30/9/2023 RM'000	Unaudited 30/9/2024 ⁽¹⁾ RM'000	Unaudited 30/9/2023 RM'000		
Total comprehensive income for the financial period attributable to:	11010	Tim 555	11111 000	74 11 000	1 000		
Owners of the Company		7,391	7,048	14,869	13,925		
Non-controlling interest	_	144	(57)	614	(48)		
	=	7,535	6,991	15,483	13,877		
Earnings per Share attribute to Owners of the Company							
- Basic ⁽²⁾ - Diluted ⁽³⁾	B10 B10	1.31 1.16	1.08 0.99	2.46 2.19	2.08 1.97		

⁽¹⁾ The Unaudited Consolidated Statements of Comprehensive Income should be read in conjunction with the Group's audited financial statements for the financial year ended 31 March 2024 and the accompanying explanatory notes attached to this interim financial report.

⁽²⁾ Based on the weighted average number of ordinary shares outstanding during the financial period under review.

Based on the weighted average number of ordinary shares adjusted on the assumption that the employees' share options and/or warrants issued are fully exercised/converted into ordinary shares.

Registration No.: 201701033607 (1247778-U)

(Incorporated in Malaysia)
Interim Financial Report For The Second Quarter Ended 30 September 2024



UNAUDITED CONSOLIDATED STATEMENTS OF CHANGES IN EQUITY FOR THE SECOND QUARTER ENDED 30 SEPTEMBER 2024(1)

	Non-dis	Non-distributable Distri			F			
	Share <u>capital</u> RM'000	Reorganisation <u>reserve</u> RM'000	Employee share option <u>reserve</u> RM'000	Foreign currency translation <u>reserve</u> RM'000	Retained <u>earnings</u> RM'000	Equity attributable to Owners of the <u>Company</u> RM'000	Non- controlling <u>interest</u> RM'000	Total <u>equity</u> RM'000
Balance as at 1 April 2024	135,437	(25,262)	3,464	(318)	117,457	230,778	4,389	235,167
Contributions by and distributions to the owners of the Company								
- Conversion of warrants	12,633	-	-	-	-	12,633	-	12,633
 Dividends by the subsidiaries to non-controlling interest 	-	-	-	-	-	-	(300)	(300)
- Issuance of ordinary shares	28,613	-		-	-	28,613	-	28,613
- Share issue expenses	(351)	-	-	-	-	(351)	-	(351)
- Share options exercised	2,418	-	-	-	-	2,418	-	2,418
- Share options expenses	-	-	580	-	-	580	-	580
 Transfer to share capital of share options exercised 	384	-	(384)	-	-	-	-	-
	43,697	-	196	-	-	43,893	(300)	43,593
Balance carried forward	179,134	(25,262)	3,660	(318)	117,457	274,671	4,089	278,760

Registration No.: 201701033607 (1247778-U)

(Incorporated in Malaysia)

Interim Financial Report For The Second Quarter Ended 30 September 2024



UNAUDITED CONSOLIDATED STATEMENTS OF CHANGES IN EQUITY FOR THE SECOND QUARTER ENDED 30 SEPTEMBER 2024(1) (CONT'D)

		Non-dis	tributable		Distributable	Equity		
	Share <u>capital</u> RM'000	Reorganisation <u>reserve</u> RM'000	Employee share option <u>reserve</u> RM'000	Foreign currency translation <u>reserve</u> RM'000	Retained <u>earnings</u> RM'000	attributable to Owners of the <u>Company</u> RM'000	Non- controlling <u>interest</u> RM'000	Total <u>equity</u> RM'000
Balance brought forward	179,134	(25,262)	3,660	(318)	117,457	274,671	4,089	278,760
Acquisition of non-controlling interest	-	-	-	-	4	4	(131)	(127)
Subscription of new shares in subsidiaries by non-controlling interest	-	-	-	-	-	-	343	343
Changes in ownership interest in subsidiaries	-	-	-	-	4	4	212	216
Profit for the financial period	-	-	-	-	17,035	17,035	775	17,810
Other comprehensive income for the financial period	-	-	-	(2,166)	-	(2,166)	(161)	(2,327)
Total comprehensive income	-	-	-	(2,166)	17,035	14,869	614	15,483
Balance as at 30 September 2024	179,134	(25,262)	3,660	(2,484)	134,496	289,544	4,915	294,459

The Unaudited Consolidated Statements of Changes in Equity should be read in conjunction with the Group's audited financial statements for the financial year ended 31 March 2024 and the accompanying explanatory notes are an integral part of this interim financial report.

Registration No.: 201701033607 (1247778-U)

(Incorporated in Malaysia)

Interim Financial Report For The Second Quarter Ended 30 September 2024



UNAUDITED CONSOLIDATED STATEMENTS OF CHANGES IN EQUITY FOR THE SECOND QUARTER ENDED 30 SEPTEMBER 2024⁽¹⁾ (CONT'D)

		Non-dis	tributable		Distributable	Cauity		
	Share <u>capital</u> RM'000	Reorganisation reserve RM'000	Employee share option <u>reserve</u> RM'000	Foreign currency translation <u>reserve</u> RM'000	Retained <u>earnings</u> RM'000	Equity attributable to Owners of the <u>Company</u> RM'000	Non- controlling <u>interest</u> RM'000	Total <u>equity</u> RM'000
Balance as at 1 April 2023	133,062	(25,262)	836	(103)	84,756	193,289	4,144	197,433
Contributions by and distributions to the owners of the Company								
- Issuance of shares	-	-	-	-	-	-	852	852
- Conversion of warrants	4	-	-	-	-	4	-	4
- Share options exercised	417	-	-	-	-	417	-	417
- Share options expenses	-	-	1,743	-	-	1,743	-	1,743
	421	-	1,743	-	-	2,164	852	3,016
Balance carried forward	133,483	(25,262)	2,579	(103)	84,756	195,453	4,996	200,449

Registration No.: 201701033607 (1247778-U)

(Incorporated in Malaysia)


Interim Financial Report For The Second Quarter Ended 30 September 2024



UNAUDITED CONSOLIDATED STATEMENTS OF CHANGES IN EQUITY FOR THE SECOND QUARTER ENDED 30 SEPTEMBER 2024⁽¹⁾ (CONT'D)

		Non-dis	tributable		Distributable	,		
	Share <u>capital</u> RM'000	Reorganisation <u>reserve</u> RM'000	Employee share option reserve RM'000	Foreign currency translation <u>reserve</u> RM'000	Retained earnings RM'000	Equity attributable to Owners of the <u>Company</u> RM'000	Non- controlling <u>interest</u> RM'000	Total <u>equity</u> RM'000
Balance brought forward	133,483	(25,262)	2,579	(103)	84,756	195,453	4,996	200,449
Profit for the financial period	-	-	-	-	13,882	13,882	(135)	13,747
Other comprehensive income for the financial period	-	-	-	43	-	43	87	130
Total comprehensive income	-	-	-	43	13,882	13,925	(48)	13,877
Balance as at 30 September 2023	133,483	(25,262)	2,579	(60)	98,638	209,378	4,948	214,326

Registration No.: 201701033607 (1247778-U)




Interim Financial Report For The Second Quarter Ended 30 September 2024



UNAUDITED CONSOLIDATED STATEMENTS OF CASH FLOWS FOR THE SECOND QUARTER ENDED 30 SEPTEMBER 2024⁽¹⁾

	6 months ended		
	30/9/2024 ⁽¹⁾ RM'000	30/9/2023 RM'000	
Cash Flows from Operating Activities			
Profit before taxation	26,199	19,211	
Adjustments for:			
Amortisation of intangible assets	-	60	
Depreciation of property, plant and equipment	5,835	2,289	
Depreciation of investment properties	22	22	
Dividend income	(570)	-	
Employees' share options expenses	580	1,742	
Finance costs	5,069	3,193	
Finance income	(776)	(429)	
Goodwill impairment	` 45	-	
Provision of defects liabilities	-	330	
Loss on disposal of property, plant and equipment	50	-	
Reversal of impairment losses on trade receivables	(206)	-	
Share of net gain of equity accounted associates and joint venture	`(17)	(84)	
Unrealised loss on foreign exchange	155	361	
Written off of property, plant and equipment	91	-	
Other adjustments	-	7	
Operating profit before working capital changes	36,477	26,702	
Changes in working capital			
(Increase)/Decrease in inventories	(12,076)	11,075	
Increase in trade and other receivables, deposits and prepayments	(21,746)	(10,318)	
Increase in contract assets	(29,434)	(26,299)	
Increase/(Decrease) in trade and other payables, accruals and provision	7,647	(15,431)	
Increase/(Decrease) in contract liabilities	14,934	(10,831)	
Cash generated used in operations	(4,198)	(25,102)	
Finance costs paid	(5,018)	(2,061)	
Interest income received	759	429	
Tax paid	(5,057)	(3,628)	
Net cash used in operating activities	(13,514)	(30,362)	
riet cash asea in operating activities	(13,314)	(30,302)	

Registration No.: 201701033607 (1247778-U)



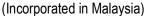
Interim Financial Report For The Second Quarter Ended 30 September 2024



UNAUDITED CONSOLIDATED STATEMENTS OF CASH FLOWS FOR THE SECOND QUARTER ENDED 30 SEPTEMBER 2024⁽¹⁾ (CONT'D)

	6 months ended		
	30/9/2024(1)	30/9/2023	
	RM'000	RM'000	
Cash Flows from Investing Activities			
Acquisition of subsidiaries	(826)	-	
Acquisition of other investment	(16)	-	
Additional investment in an existing subsidiary	(127)	-	
Dividend income	570	-	
Investment in associate	(500)	-	
Investment in joint venture	-	(250)	
Purchase of property, plant & equipment	(14,409)	(27,354)	
Proceeds from disposal of property plant & equipment	51_		
Net cash used in investing activities	(15,257)	(27,604)	
Cash Flows from Financing Activities			
Withdrawal from/(Placement of) fixed deposits pledged	138	(1,124)	
Withdrawal from sinking fund for banking facilities	-	2,625	
Dividend paid	(300)	, -	
Drawdown of short term borrowings	-	11,303	
Drawdown of term loan financing	4,401	31,317	
Drawdown of Islamic Medium Term Notes	-	50,000	
Repayment of lease liabilities	(828)	(1,405)	
Redemption of preference shares	-	(4,125)	
Subscription of shares in subsidiaries by non-controlling interest	342	852	
Proceed from issue of shares, net	28,262	-	
Proceed from issue of warrant	12,633	4	
Proceed from employee share options	2,418	417	
Net cash generated from financing activities	47,066	89,864	
Net increase in cash and cash equivalents	18,295	31,898	
Effect of foreign exchange rate changes	(2,233)	130	
Cash and cash equivalents as at beginning of financial year	60,494	36,794	
Cash and cash equivalents as at end of financial period	76,556	68,822	

Registration No.: 201701033607 (1247778-U)



Interim Financial Report For The Second Quarter Ended 30 September 2024



UNAUDITED CONSOLIDATED STATEMENTS OF CASH FLOWS FOR THE SECOND QUARTER ENDED 30 SEPTEMBER 2024⁽¹⁾ (CONT'D)

	6 months ended		
	30/9/2024(1)	30/9/2023	
	RM'000	RM'000	
Cash and cash equivalents at the end			
of financial period comprise:			
Cash and bank balances	54,524	27,857	
Fixed deposits with financial institutions	33,064	31,300	
Add: Short term investments	33,008	43,940	
	120,596	103,097	
Less: Fixed deposits pledged	(33,064)	(31,300)	
Less: Sinking fund account	(3,027)	(27)	
Less: Restricted cash at bank	(7,949)	(2,948)	
	76,556	68,822	

⁽¹⁾ The Unaudited Consolidated Statements of Cash Flows should be read in conjunction with the Group's audited financial statements for the financial year ended 31 March 2024 and the accompanying explanatory notes are an integral part of this interim financial report.

Registration No.: 201701033607 (1247778-U)

(Incorporated in Malaysia)

Interim Financial Report For The Second Quarter Ended 30 September 2024



NOTES TO THE CONSOLIDATED INTERIM FINANCIAL REPORT

A. EXPLANATORY NOTES PURSUANT TO MFRS 134, INTERIM FINANCIAL REPORTING

A1. Basis of preparation

The interim financial report of Solarvest Holdings Berhad ("Solarvest" or "the Company") and its subsidiaries (collectively known as "the Group") are unaudited and have been prepared in accordance with the requirements of Malaysian Financial Reporting Standards ("MFRSs") 134 Interim Financial Reporting and Rule 9.22 of Listing Requirements of Bursa Malaysia Securities Berhad ("Listing Requirements").

This interim financial report should be read in conjunction with the audited financial statements of the Group for the financial year ended 31 March 2024 and the accompanying explanatory notes in this interim financial report.

A2. Significant accounting policies

The significant accounting policies and methods of computation adopted in the preparation of this interim financial report are consistent with those adopted in the audited financial statements of the Group for the financial year ended 31 March 2024, except for the adoption of the following amendments to Malaysia Financial Reporting Standards ("MFRS"):

Amendments to MFRS 16 Lease Liability in a Sales and Leaseback Amendments to MFRS 101 Non-current Liabilities with Covenants Amendments to MFRS 107 and MFRS 7 Supplier Finance Arrangements

The adoption of these amendments to MFRSs did not result in significant changes in the accounting policies of the Group and had no significant effect on the financial performance or position of the Group.

Standard and Amendments in Issue But Not Yet Effective

At the date of authorisation for issue of these financial statements, the new MFRS and amendments to MFRSs which were in issue but not yet effective and not early adopted by the Group are as listed below:

a) Effective for annual period beginning on or after 1 January 2025

Amendments to MFRS 121 Lack of Exchangeability

b) Effective for annual period beginning on or after 1 January 2026

 Amendments to MFRS 9 and MFRS 7 Amendments to the classification and Measurement of Financial Instruments

Registration No.: 201701033607 (1247778-U)

(Incorporated in Malaysia)

Interim Financial Report For The Second Quarter Ended 30 September 2024



NOTES TO THE CONSOLIDATED INTERIM FINANCIAL REPORT

A2. Significant accounting policies (Cont'd)

Standard and Amendments in Issue But Not Yet Effective (Cont'd)

c) Effective for annual period beginning on or after 1 January 2027

- MFRS 18 Presentation and Disclosure in Financial Statements
- MFRS 19 Subsidiaries without Public Accountability: Disclosure

d) Effective date deferred to a date to be determined and announced

 Amendments to MFRS 10 and MFRS 128 Sale or Contribution of Assets between Investor and Its Associate or Joint Venture

The Group has not applied the above amendments and interpretations as they have yet to be effective.

A3. Auditors' report

There was no qualification on the audited financial statements of the Group for the financial year ended 31 March 2024.

A4. Seasonal or cyclical factors

The business operations of the Group were not affected by seasonal or cyclical factors.

A5. Material Unusual items

There were no unusual items affecting assets, liabilities, equity, net income or cash flows of the Group during the current financial quarter under review.

A6. Material changes in estimates

There were no changes in estimates that have a material effect in the current financial quarter under review.

Registration No.: 201701033607 (1247778-U)

(Incorporated in Malaysia)

Interim Financial Report For The Second Quarter Ended 30 September 2024



NOTES TO THE CONSOLIDATED INTERIM FINANCIAL REPORT

A7. Debt and equity securities

- a) During the quarter under review, 2,095,000 new ordinary shares were issued under the Company Employees' Share Option Scheme at exercise price ranging from RM0.58 to RM0.86 per ordinary share.
- b) During the quarter under review, 7,829,700 new ordinary shares were issued pursuant exercise of warrant at RM1.00 per share.

Save for the above, there were no other issuances, cancellation, repurchase, resale and repayment of debt and equity securities for the current financial quarter under review.

A8. Dividend Paid

There was no dividend paid during the current financial quarter under review.

A9. Segmental Reporting

The Group's operating segments are classified according to the nature of activities as follows:

Investment holding	:	Management, provision of financial services to companies within the Group, as well as holdings of investments in the shares of subsidiaries and other investments.
Engineering, procurement, construction and commissioning ("EPCC") of solar energy solution	:	Turnkey EPCC services in solar energy solution to customers in three categories: residential, commercial and industrial (roof-top projects) and large scale solar energy producers.
Operations and maintenance ("O&M") of solar energy system	:	Warranty of between 2 to 5 years to customer for workmanship defects, performance monitoring and on-site support and repair to ensure optimal operation of solar energy system installation.
Sales of electricity through solar energy	:	Sales of electricity generated through its self-constructed solar plant to electric utility company, Tenaga National Berhad under renewable energy power purchase agreement and also to other third parties.

All other segments : All other segments: comprises mainly businesses related to solar project development, environmental commodities trading and

other green energy solutions.

Registration No.: 201701033607 (1247778-U)

(Incorporated in Malaysia)

Interim Financial Report For The Second Quarter Ended 30 September 2024



NOTES TO THE CONSOLIDATED INTERIM FINANCIAL REPORT

A9. Segmental Reporting (Cont'd)

Unaudited Cumulative quarter 30/9/2024	Investment <u>holding</u> RM'000	EPCC of solar energy solution RM'000	O&M of solar energy system RM'000	Sale of electricity through <u>solar energy</u> RM'000	All other <u>segments</u> RM'000	Elimination RM'000	Consolidated RM'000
Revenue							
External revenue	-	150,112	4,338	13,092	9,014	-	176,556
Inter-segment revenue	-	35,642	2,539	476	740	(39,397)	-
-	-	185,754	6,877	13,568	9,754	(39,397)	176,556
Results							
Segment results	864	23,252	1,096	11,288	(151)	-	36,349
Interest income	88	680	-	-	8	-	776
Interest expenses	(1,400)	(481)	-	(3,183)	(5)	-	(5,069)
Depreciation and amortisation	-	(1,707)	(108)	(3,820)	(222)	-	(5,857)
Profit before tax	(448)	21,744	988	4,285	(370)	-	26,199

Registration No.: 201701033607 (1247778-U) (Incorporated in Malaysia)

Interim Financial Report For The Second Quarter Ended 30 September 2024



NOTES TO THE CONSOLIDATED INTERIM FINANCIAL REPORT

A9. Segmental Reporting (Cont'd)

Unaudited Cumulative quarter 30/9/2023	Investment <u>holding</u> RM'000	EPCC of solar energy solution RM'000	O&M of solar energy system RM'000	Sale of electricity through <u>solar energy</u> RM'000	All other segments RM'000	Elimination RM'000	Consolidated RM'000
Revenue							
External revenue	-	276,988	2,811	2,493	1,000	-	283,292
Inter-segment revenue	-	36,434	1,215	-	-	(37,649)	-
_	-	313,422	4,026	2,493	1,000	(37,649)	283,292
Results							
Segment results	(1,203)	22,486	961	1,930	172	-	24,346
Interest income	-	429	-	-	-	-	429
Interest expenses	-	(3,140)	-	(53)	-	-	(3,193)
Depreciation and amortisation	-	(2,120)	-	(251)	-	-	(2,371)
Profit before tax	(1,203)	17,655	961	1,626	172	_	19,211

Registration No.: 201701033607 (1247778-U)

(Incorporated in Malaysia)

Interim Financial Report For The Second Quarter Ended 30 September 2024



NOTES TO THE CONSOLIDATED INTERIM FINANCIAL REPORT

A10. Significant event after the end of the Interim Financial Period

There were no material events subsequent to the end of the current financial quarter up to this interim financial report.

A11. Changes in the composition of the Group

- a) The Company's wholly-owned subsidiary, Solarvest Asset Management Sdn Bhd had on 17 July 2024 acquired a 100%-owned subsidiary company Nextree Sdn Bhd ("Nextree") with a total issued share capital of RM2.00 comprising of 2 ordinary shares. The intended principal activity of Nextree is to carry on development and/or operation of power generation from renewable energy solar and other renewable energy projects.
- b) On July 31 2024, the Company acquired 30,000 ordinary shares of Vestech Energy Sdn Bhd ("Vestech") from a minority shareholder for a total consideration of RM127,000. Following this acquisition, Vestech has become a wholly-owned subsidiary of the Company.
- c) The Company's wholly-owned subsidiary, Solarvest International Pte Ltd had on 23 August 2024 incorporated a new subsidiary company Solarvest (HK) Company Limited ("Solarvest HK") with a total issued share capital of HKD100 comprising of 100 ordinary shares. The intended principal activity of Solarvest HK is investment holding company.

There were no material changes in the composition of the Group during the current financial quarter under review, save as disclosed in the above.

A12. Contingent liabilities and contingent assets

There were no contingent assets as at the date of this interim financial report. Contingent liabilities of the Group were as follows:

Secured	RM'000
Bank guarantees for bid bond, performance guarantee and warranty bond	
provided to statutory body/customers/third parties	28,934

Registration No.: 201701033607 (1247778-U)



Interim Financial Report For The Second Quarter Ended 30 September 2024



NOTES TO THE CONSOLIDATED INTERIM FINANCIAL REPORT

A13. Corporate Guarantees

	RM'000
Corporate guarantees given to licensed banks for credit facilities granted to	
subsidiaries	143,948

A14. Capital commitments

The amount of capital commitments as at end of current quarter are as follows:

	RM'000
Property and equipment	
Contracted but not provided for	18

A15. Significant Related Party Transactions

Our Group's transactions with companies in which our directors or major shareholders have an interest during the financial period ended 30 September 2024 were as follows:

Transaction with companies in which the Directors or major shareholders have financial interest:	RM'000
 Revenue from operations & maintenance services Revenue from EPCC solar energy solutions 	77 262

These transactions have been entered into in the normal course of business.

A16. Fair Value of Financial Liabilities

There were no gains or losses arising from fair value changes of the Group's financial liabilities for the current financial quarter under review.

Registration No.: 201701033607 (1247778-U)



(Incorporated in Malaysia)

Interim Financial Report For The Second Quarter Ended 30 September 2024

NOTES TO THE CONSOLIDATED INTERIM FINANCIAL REPORT

B. EXPLANATORY NOTES PURSUANT TO MAIN MARKET LISTING REQUIREMENTS OF BURSA MALAYSIA SECURITIES BERHAD


B1. Review of the Group's Performance

	Individual	Quarter			
	30/9/2024 ("Q2/FY25")	30/9/2023 ("Q2/FY24")	Variance	riance	
	RM'000	RM'000	RM'000	(%)	
Revenue	103,905	139,903	(35,998)	-25.73	
Profit before tax	14,930	9,791	5,139	52.49	
Profit after tax	9,460	7,163	2,297	32.07	

Comparison between Q2/FY25 and Q2/FY24

For the quarter under review, the Group's revenue decreased by RM36.00 million or -25.73% to RM103.91 million from RM139.90 million compared to the preceding year's quarter ended 30 September 2023. The decrease in revenue was primarily attributed to the completion of all LSS4 projects, which were still actively ongoing in the corresponding quarter of the previous year. However, the Group has commenced certain large-scale solar projects under the Corporate Green Power Programme ("CGPP") in Q2/FY25.

Registration No.: 201701033607 (1247778-U)



Interim Financial Report For The Second Quarter Ended 30 September 2024



NOTES TO THE CONSOLIDATED INTERIM FINANCIAL REPORT

B. EXPLANATORY NOTES PURSUANT TO MAIN MARKET LISTING REQUIREMENTS OF BURSA MALAYSIA SECURITIES BERHAD (CONT'D)

B1. Review of the Group's Performance (Cont'd)

	Cumulative	e Quarter			
	30/9/2024 ("YTD/FY25")	30/9/2023 ("YTD/FY24")	Variance		
	RM'000	RM'000	RM'000	(%)	
Revenue	176,556	283,292	(106,736)	-37.68	
Profit before tax	26,199	19,211	6,988	36.37	
Profit after tax	17,810	13,747	4,063	29.56	

Comparison between YTD/FY25 and YTD/FY24

For the YTD/FY25, the Group's revenue decreased by RM106.74 million or -37.68% to RM176.56 million from RM283.29 million compared to YTD/FY24. The profit before tax was higher, primarily driven by improved margins in the commercial and industrial business segment, benefiting from lower solar panel prices, along with electricity sales contributions from three LSS4 plants owned by the Group.

Registration No.: 201701033607 (1247778-U)



Interim Financial Report For The Second Quarter Ended 30 September 2024



NOTES TO THE CONSOLIDATED INTERIM FINANCIAL REPORT

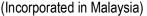
B. EXPLANATORY NOTES PURSUANT TO MAIN MARKET LISTING REQUIREMENTS OF BURSA MALAYSIA SECURITIES BERHAD (CONT'D)

B2. Comparison with immediate preceding quarter's results

	Individual	Quarter			
	30/9/2024	30/6/2024	Variance		
	RM'000	RM'000	RM'000	(%)	
Revenue	103,905	72,651	31,254	43.02	
Profit before tax	14,930	11,270	3,660	32.48	
Profit after tax	9,460	8,351	1,109	13.28	

The Group's revenue for the current financial quarter ended 30 September 2024 increased by RM31.25 million or 43.02% to RM103.91 million compared to RM72.65 million in the preceding quarter ended 30 June 2024. The increase in revenue and profit before tax was primarily attributed to contributions from the commencement of certain large-scale solar projects under the CGPP.

Registration No.: 201701033607 (1247778-U)







NOTES TO THE CONSOLIDATED INTERIM FINANCIAL REPORT

B3. Commentary on prospects


The outlook for the renewal energy ("RE") industry in Malaysia remains optimistic underpinned by the Government's aggressive effort to increase its RE capacity to 70% of Malaysia's total energy mix, with an aspiration to achieve net zero by 2050. Further, the power sector is expected to increase its RE capacity to 31% by 2025 and 40% in 2035, with solar energy slated to become the dominant RE source in the system.

Under the Corporate Green Power Programme ("CGPP"), the Group recently announced that Setia Kawan Energy Sdn Bhd, a 70%-owned joint venture company, and Selarong Pertama Energy Sdn Bhd, a 30%-owned joint venture company, have received signed New Enhanced Dispatch Agreement Connection Agreements with Tenaga Nasional Berhad to operate as Merchant Generators to sell energy to the Single Buyer, each with a 29.99 MW capacity in Manjung, Perak, and Kulim, Kedah, respectively. Upon achieving the commercial operation date expected in the second half of FY2026, these 2 solar farms with total project capacity of 60MWac will generate recurring earnings to our Group throughout the next 21-years CGPP tenure.

As at to date, the unbilled order book stood at RM961 million, which will be progressively recognised in the financial years ending 31 March 2025 and 2026. The Group will continue to grow its order book, capitalising on the 2 gigawatts LSS5 quota, coupled with the additional 800 megawatts quota allocations under NEM 3.0 and NEDA, presents further avenues to expand the Group's project pipeline. Under the Powervest programme, the Group has secured a cumulative capacity of 102 MWp from multiple corporate power purchase agreements, which is expected to contribute RM43.7 million annual recurrent revenue to the Group upon full completion within the next 12 to 18 months.

Barring any unforeseen circumstances, the Board is of the view that the Group's overall performance would remain satisfactory for the coming financial year.

Registration No.: 201701033607 (1247778-U)



Interim Financial Report For The Second Quarter Ended 30 September 2024



NOTES TO THE CONSOLIDATED INTERIM FINANCIAL REPORT

B4. Profit Forecast

The Group has not issued any profit forecast during the financial quarter under review.

B5. Taxation

		Individual Quarter 3 months ended		Quarter ended
	30/9/2024 RM'000	30/9/2023 RM'000	30/9/2024 RM'000	30/9/2023 RM'000
Income tax - Current	5,478	2,643	8,404	5,495
Deferred tax - Current	(8) 5,470	(15) 2,628	(15) 8,389	(31) 5,464
Effective tax rates	36.64%	26.84%	32.02%	28.44%

The effective tax rate of the Group for the current and cumulative quarter was higher than the statutory tax rate of 24% mainly due to losses of certain subsidiaries which cannot be set off against taxable profits made by other subsidiaries.

Registration No.: 201701033607 (1247778-U)



Interim Financial Report For The Second Quarter Ended 30 September 2024



NOTES TO THE CONSOLIDATED INTERIM FINANCIAL REPORT

B6. Status of corporate proposals and utilisation of proceeds

Save as disclosed below, there were no corporate proposals announced but not completed as at the date of this interim financial report:

Use of proceeds from the Private Placement

On 9 April 2024, the Company announced to undertake a private placement of up to 6% of the total number of issued ordinary shares in Solarvest ("Private Placement")

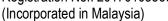
The Board had on 13 May 2024 fixed the issue price for 20,150,000 Placement Shares, being the first tranche of the Private Placement at RM1.42 per Placement Share.

The utilisation of proceeds of RM 28.61 million raised from the first tranche of Private Placement as follows:

		Timeframe for utilisation from listing date of the Private Placement Shares	Actual Proceeds <u>raised</u>	Actual utilisation	Percentage utilisation
	<u>Utilisation of proceeds</u>				
		RM'000	RM'000	RM'000	%
(i)	Capital expenditure for commercial &				
()	industrial rooftop solar projects	Within 18 months	6,066	-	0.00
(ii)	Capital expenditure for the secured		•		
	Corporate Green Power Programme				
	projects	Within 24 months	14,392	-	0.00
(iii)	Working capital requirements	Within 12 month	7,804	-	0.00
(iv)	Estimated expenses for the Private				
` '	Placement	Immediately	351	351	100.00
		•	28,613	351	1.23

Allocated proportionately based on the gross proceeds raised as disclosed in the Private Placement announcements dated 9 April 2024.

Registration No.: 201701033607 (1247778-U)



Interim Financial Report For The Second Quarter Ended 30 September 2024



NOTES TO THE CONSOLIDATED INTERIM FINANCIAL REPORT

B7. Borrowings

The details of the Group's borrowings are as follows:

	As At <u>30/9/2024</u> RM'000	As At <u>31/3/2024</u> RM'000
Non-current liabilities		
Term loans	116,273	113,515
IMTN	50,296	50,303
	166,569	163,818
Current liabilities Term loans	12,433	9,502
Total borrowings	179,002	173,320

All the Group's borrowings are denominated in Ringgit Malaysia

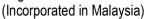
B8. Material Litigation

As at the date of this interim financial report, there was no material litigation involving the Group.

B9. Dividend

There was no dividend declared/proposed in the current quarter under review.

Registration No.: 201701033607 (1247778-U)



Interim Financial Report For The Second Quarter Ended 30 September 2024



NOTES TO THE CONSOLIDATED INTERIM FINANCIAL REPORT

B10. Earnings Per Share ("EPS")

The basic EPS is calculated based on the Group's profit after taxation attributable to owners of the Company divided by the weighted average number of ordinary shares in issue during the financial period.

	Individual Quarter 3 months ended		Cumulative Quarter 6 months ended	
	30/9/2024 RM'000	30/9/2023 RM'000	30/9/2024 RM'000	30/9/2023 RM'000
Profit after tax attributable to owners of the Company (RM'000)	9,196	7,181	17,035	13,882
Weighted average number of ordinary shares in issue ('000)	702,598	667,928	691,965	667,769
Basic EPS (sen)	1.31	1.08	2.46	2.08

Registration No.: 201701033607 (1247778-U)



(Incorporated in Malaysia)

Interim Financial Report For The Second Quarter Ended 30 September 2024

NOTES TO THE CONSOLIDATED INTERIM FINANCIAL REPORT

B10. Earnings Per Share ("EPS") (Cont'd)

The diluted EPS is calculated based on the Group's profit after taxation attributable to owners of the Company divided by the weighted average number of ordinary shares adjusted on the assumption that the employees' share options and/or warrants issued are fully exercised into ordinary shares.

	Individual Quarter 3 months ended		Cumulative Quarter 6 months ended	
	30/9/2024 RM'000	30/9/2023 RM'000	30/9/2024 RM'000	30/9/2023 RM'000
Profit after tax attributable to owners of the Company (RM'000)	9,196	7,181	17,035	13,882
Weighted average number of ordinary shares in issue ('000)	702,598	667,982	691,965	667,769
Effect of warrants ('000)	58,703	34,882	57,359	18,674
Effect of employees' share options ('000)	29,512	23,584	29,112	18,635
Adjusted weighted average number of shares ('000)	790,813	726,448	778,436	705,078
Diluted EPS (sen)	1.16	0.99	2.19	1.97_

^{*} The potential exercise of warrants is anti-dilutive as their exercise prices are higher than the average market price of the ordinary shares during the current quarter under review. Accordingly, the exercise of warrants has been ignored in the calculation of dilutive earnings per share.

Registration No.: 201701033607 (1247778-U)



(Incorporated in Malaysia)

Interim Financial Report For The Second Quarter Ended 30 September 2024

NOTES TO THE CONSOLIDATED INTERIM FINANCIAL REPORT

B11. Profit Before Tax

	Individual Quarter 3 months ended		Cumulative Quarter 6 months ended	
	30/9/2024	30/9/2023	30/9/2024	30/9/2023
	RM'000	RM'000	RM'000	RM'000
Profit before tax is arrived at after charging/(crediting):				
Amortisation of intangible assets Auditors' remuneration	-	26	-	60
- current year	99	75	189	148
Depreciation of property, plant and				
equipment	2,990	1,298	5,835	2,289
Depreciation of investment				
properties	4.4	4.4	20	20
- freehold building	11	11	22	22
Loss/(gain) on disposal of property,	F 0		F0	
plant and equipment	52	- 4 744	50 5.000	2 402
Interest expenses	2,584	1,711	5,069	3,193
Interest income	(342)	(255)	(776)	(429)
Provision of defect liabilities	-	330	-	330
Realised (gain)/loss on foreign	(199)	56	(114)	335
exchange	325	218	662	411
Rental expenses Rental income	(35)	(38)		
Reversal of impairment losses on trade	(33)	(30)	(81)	(76)
receivables	_	_	(206)	_
Unrealised loss on foreign	_	_	(200)	_
exchange	15	183	155	361
ononango	10	100	100	001

B12. Comparative Figures

Comparative figures, where applicable, have been reclassed to conform to the current presentation.

BY ORDER OF THE BOARD

25 November 2024